<u>REWARDS</u>: When you defeat a monster, you go up one level per monster unless the monster card says otherwise. You also get all its Treasure! Sweet! Each monster has a Treasure number on the bottom of its card (inside this **and the second second** the whole party can see what you got, if someone helped you Treasure cards can be played as soon as you get them, even if you are the helper.

If you defeat a monster through use of a card or special power, you do not get the level and might not get the Treasure, so be sure to check the card.

Treasure cards can be played as soon as you get them, even if you are the helper.

KAREN

ill not pursue anyor Level 4 or below.

2 LEVELS

RUNNING AWAY AND BAD STUFF:

If nobody will help you . . . or if somebo tries to help, and others interfere so you st cannot win . . . you must Run Away. You don't get any levels or Treasure. You don't even get to Loot the Room. And you don't always escape unharmed . .

To Run Away, you roll the die.

You successfully Run Away on a 5 or more. Some Roles, Class abilities, or Items make it easier or harder to Run Away from monsters.

If you fail to Run Away from a monster, it does Bad Stuff to you, as described by its card. This may vary from losing an Item, to losing one or more levels, to Death (see p. 6).

If you must flee from multiple monsters, you roll separately to escape each one, in any order you choose, and suffer Bad Stuff from each as soon as you fail to Run Away from it.

If two players are cooperating and still can't defeat the monster(s), they must both Run Away. They roll separately, and each player chooses in what order to Run Away. The monster(s) CAN catch them both.

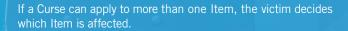
After resolving all Run Away rolls, discard the monster(s).

CURSES

If drawn face-up during the Kick Open the Door phase, a Curse card applies to the player who drew it.

If acquired some other way, such as by Looting The Room, Curse cards go into player at any time. Usually, a Curse affects its victim immediately (if it can) and is then discarded. However, some Curses give a penalty later in the game or have a persistent effect. Keep these cards until you get rid of the Curse or the penalty takes effect. (Persistent Curse cards may

NOTE: If someone plays a "your next fight" Curse on you while you are in combat, it counts in that combat! The same is true for a "your next turn" Curse played during your turn.



If a Curse applies to something you don't have, ignore it. For instance, if you draw **Fail Your Boating Exam** and you don't have any Items, nothing happens; discard the card. (Some Curses have alternate effects, though, so read the card!)

There will be times when it will help you to play a Curse or monster on yourself, or to "help" another player in a way that costs that player Treasure.

EXAMPLE OF COMBAT, WITH NUMBERS AND EVERYTHING



Patrick is a Level 3 Sea Star accompanied by Bubble Buddy as an Ally (+1). He is wearing a Kuddly Krab Uniform (+1), Squeaky Boots (+5) and holding a Mermarang (+2) for a total combat strength of 12.



Alaskan Bull Worm. It is a Level 8, and since **Patrick** is wearing armor it does not get an extra +2 bonus. Patrick is winning 12-8.

PATRICK: Look, I defeated the whole worm, not just the tongue!

SANDY: Not so fast, Patrick. I'm sending the Sinister Slug into the fight with my Wandering Monster card.

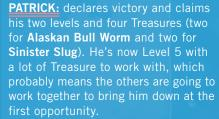
And because you are a Level 3 he has a combat strength of 5.

By adding another monster, **Patrick** is now fighting two monsters and is losing, 12 to 13.

PATRICK: That's not fair!

PATRICK: Plays his one-shot item "Servin' It Up Gary's Way!" (+3). Now he is winning, 15 to 13.

SANDY: I think you win this one.



DEATH

If you die, you lose all your stuff. Once you have died, you don't have to Run Away from any remaining monsters. You keep your Classes, Species, and Level (and any persistent Curses on you) – your new character will look just like your old one. If you have a **Super Munchkin** or **Diverse Ecosystem**, keep those as well. At this point, you may choose to play as a different character by swapping your Role card for another one not in use.

LOOTING THE BODY: Lay out your hand beside the cards you had in play (except the cards listed above). If you have an Item attached to a **Cheat!** card, separate those cards. Starting with the player with the highest Level, everyone else chooses one card. In case of ties in level, roll a die. Looted cards go into players' hands. Once everyone gets one card, discard the rest. If you run out of cards, tough. Dead characters cannot receive win the game.

At the beginning of the next player's turn, you are no longer dead and your new character appears and can help others in combat with your Level, Role, Class, and Species . . . but you have no cards, unless you receive Charity or gifts from other players.

At the start of your next turn, draw four face-down cards from each deck and play any legal cards you want to, just as when you started the game. Then take your turn normally.

COMBINING OTHER MUNCHKIN SETS

MUNCHKIN: SPONGEBOB SQUAREPANTS is based on the same game play found in the original MUNCHKIN game, SUPER MUNCHKIN, and dozens of Munchkin expansions and accessories. When integrating MUNCHKIN: SPONGEBOB SQUAREPANTS into any Munchkin set, use the combining rules from *Munchkin* as a guide. You can always download the most up-to-date version of those rules, and all others, at munchkin.game/gameplay/rules/.



SUPER-SIZED MUNCHKIN

Studies have shown that 8.4 out of 9.7 *Munchkin* players just can't get enough of the game. Here are some ideas to take your Munchkin games to new highs – or lows:

EXPANSIONS: These add still more monsters to defeat, new Treasure to loot, and sometimes entirely new kinds of cards. Ask for all the *Munchkin* sets and expansions at your local game or comic store – find it using our Store Finder, storefinder. **sigames.com**. – but if you don't have a local store, we'll be happy to sell them directly to you at **warehouse23.com**.



6



FASTER PLAY RULES

For a faster game, you can add a "phase zero" called **Listen At The Door.** At the start of your turn before doing anything else, draw a face-down Door card, which you may play or not. Then arrange cards and Kick Open The Door normally. If you Loot the Room, draw a face-down Treasure, not a Door.

You can also allow shared victories – if you reach Level 10 in a fight where you had a helper, the helper also wins the game, no matter what Level that player is.

THE MUNCHKIN NETWORK

Visit munchkin.game

for news, errata, updates, Q&A, and much more. To discuss Munchkin with our staff and your fellow munchkins, visit our forums at **forums.sjgames.com**.

> Use the #PlayMunchkin hashtag on social media to get our attention!

Our Twitter feed often has Munchkin news (or bonus es!): twitter.com/SJGames.

Connect with other fans on our pages for *Munchkin* (facebook.com/sjgames.munchkin and Steve Jackson Games (facebook.com/sjgames).

stagram. We post lots of pictures of new *Munchkin* of to Instagram.com/stevejacksongames.

The URL for this set is munchkin.game/products/games/munchkin-spongebob-squarepants

Developed by USAopoly

Based on Steve Jackson's *Munchkin*

For Steve Jackson Games:

President - Steve Jackson Chief Executive Officer - Philip Reed Munchkin Line Editor - Andrew Hackard Chief Operating Officer - Susan Bueno Chief Creative Officer - Sam Mitschke Director of Licensing - Alain H. Dawson Director of Sales - Ross Jepson

USAOPOLY CUSTOMER SERVICE 5999 AVENIDA ENCINAS, STE, 150, CARLSBAD, CA 92008 TEL: 1-888-876-7659 (TOLL FREE) EMAIL: CUSTOMERSUPPORT@USAOPOLY.COM



USAOPOLY is a trademark of USAopoly, Inc. © 2021 by USAopoly. *Munchkin* is © 2001, 2002, 2006-2008, 2010-2012, and 2014-2021 by Steve Jackson Games Incorporated. All rights reserved. *Munchkin*, the *Munchkin* characters, and the the pyramid logo are trademarks or registered trademarks of Steve Jackson Games Incorporated and are used under license. All rights reserved.

Rules version 1.0 (SEPTEMBER 2020). © 2021 Viacom International Inc. All Rights Reserved. Nickelodeon, SpongeBob SquarePants and all related titles, logos and characters are trademarks of Viacom International Inc. SpongeBob SquarePants created by Stephen Hillenburg. Designed and manufactured by USAopoly, Inc. 5999 Avenida Encinas, Ste. 150, Carlsbad, CA 92008. **MADE IN CHINA.**



MUNCHKIN: SPONGEBOB SQUAREPANTS immerses you in the playful excitement found only in Bikini Bottom. Fight Pinhead Larry and thwart Sheldon J. Plankton as you race to gain Treasure and level up. The first player to reach Level 10 wins the game and is named the player who is having "the best day ever!"

GAME CONTENTS

This game includes: 168 cards, 6 Role cards, 6 plastic trackers,

SET-UP

Three to six can play. Divide the cards into the Door and Treasure decks, as indicated by card backs. Shuffle both decks and deal four cards from each deck to every player. Also, deal one Role card at random to every player.

CARD MANAGEMENT

DOOR AND TREASURE DECKS: Place the Door and Treasure decks face-down in the middle of the table. Keep separate face-up discard piles for the two decks. You may not look through card that allows you to do so!



CARDS IN PLAY: These are the cards on the table in front of you showing your Class and Species (if any), Allies working with you and the Items you are carrying, equipped or not. Persistent Curses and some other cards also stay on the table after you play them. All cards in play must be visible to other players.

YOUR HAND: Cards in your hand are not in play. They don't help you, but they can't be taken away except by cards that specifically affect "your hand." At the end of your turn, you may have no more than five cards in your hand (see Charity, p. 2).

Cards in play may not be returned to your hand – they must be discarded or traded if you want to get rid of them.



STARTING AND FINISHING THE GAME

Decide who goes first by any method of your choosing. We suggest whoever can sing the theme song to SpongeBob SquarePants the best, but it's up to you.

Play proceeds in turns, each with several phases (see Turn Phases, o. 2). When the first player finishes his or her turn, the player to the left takes a turn, and so on.

The first player to reach Level 10 wins . . . but you must reach Level 10 by defeating a monster, unless a card specifically allows you to win another way.

CHARACTER CREATION

Each Spongebob fan starts at Level 1, each with special abilities as described by their Role card. Look at your starting eight cards. If you have any Class or Species cards (p. 2) you may (if you like) play one of each by placing it in front of you. may play them by placing them in front of you. If you have any doubt about whether you should play a card, you could read on, or you could just go ahead and do it.

CONFLICTS BETWEEN CARDS AND RULES

This rule sheet gives the general rules. Many cards add special rules, so in most cases when the rules disagree with a card, follow the card. However, ignore any card effect that might seem to contradict one of the rules listed below unless the card explicitly says it supersedes that rule!

- 1. Nothing can reduce a player below Level 1, although card effects might reduce a player's or a monster's combat strength below 1.
- 2. You go up a level after combat only if you **defeat a monster.**
- 3. You cannot collect rewards for defeating a monster (e.g., Treasure, levels) in the middle of a combat. You must finish the fight before gaining any rewards.
- 4. You must **defeat a monster** to reach Level 10 and win, unless otherwise stated by a card. You cannot force another player to help you reach Level 10.

Any other disputes should be settled by loud arguments, with the owner of the game having the last word.



TURN PHASES

Your turn begins as soon as the previous player's turn ends, and it is broken up into a number of phases. First, equip and arrange your cards the way you want, then go to phase 1 - Kick Open the Door.

1. KICK OPEN THE DOOR: Draw the top card from the Door deck and turn it face-up. If it is a monster, you must fight it (see **Combat**, p. 4). If it is a Curse, it applies to you immediately and is discarded, unless it has a persistent effect or you keep the card as a reminder of an upcoming effect (see **Curses**, p. 5). If you draw any other card (Class, Ally, monster enhancer, etc.), you may either put it in your hand or play it immediately if you want to and it is legal to do so.

<u>2. LOOK FOR TROUBLE OR LOOT THE ROOM</u>: If you fought a monster in phase 1, skip this phase and go to phase 3. If you did NOT draw a monster when you Kicked Open the Door, you have two choices: either Look for Trouble or Loot the Room.

Look For Trouble: You may play a monster card **from your hand** and fight it, just as if you had found it by kicking open the door. Don't play a monster you can't handle, unless you think you can get some help (see **Asking for Help**, p. 4)!

Loot The Room: If you don't have a monster you want to fight, you draw a second card from the Door deck, face-down, and place it in your hand. If it is a monster, you can save it for later, either to fight when you Look for Trouble or to join a combat by using a Wandering Monster card. If it is a Curse, save it to play on a player when the time is right! You can play a Class or Ally immediately, if you want, or save it in your hand for later.

3. CHARITY: If you have more than five cards in your hand, you must play enough cards to get you to five or below – for instance, you can play Curses, sell Items from your hand, or play Items to the table. If you cannot reduce your hand to five cards, or do not want to, you must give the excess cards to the player with the lowest Level. If other players are tied for lowest, divide the cards as evenly as possible, but it's up to you who gets the bigger set(s) of leftovers. If YOU are the lowest or tied for lowest, just discard the excess. As soon as you are finished with Charity the next player's turn begins.

0

CHARACTER STATS

Your character, in addition to the Role card itself, is basically a collection of Allies, weapons, armor, and Items, and you have two key stats: Level and Class. For instance, you might describe your character as "Level 6 Fry Cook, armed with a Jellyfishing Net and Magic Pencil, wearing a Glove World Hat, accompanied by Princess Mindy."

LEVEL: When the rules or cards refer to your Level (capitalized), they mean this number. You gain a level when you defeat a monster, or when a card says you do. You can also sell Items to buy levels (see **Items**, p. 3). You lose a level when a card says you do. Your Level can never go below 1.

CLASS: Players may be a **Fry Cook**, **Student Driver, Musician**, or **Captain**. Each Class has special abilities, shown on the card. You gain the abilities of a Class the moment you play its card in front of you, and lose them as soon as you discard that card. Some Class abilities are powered by discards. Unless the card specifies, you may discard any of your cards, in play or in your hand, to power a Class ability. You can discard a Class card at any time, even in combat: "I don't want to be a **Fry Cook** anymore." You may play a new Class card at any time on your own turn, or as soon as you get it it it's not your turn.

SPECIES: Characters are also categorized as one of the four Species found in Bikini Bottom: Sea Sponge, Fish, Sea Star, or Crustacean. The rules for Classes also apply to Species.

SUPER MUNCHKIN AND DIVERSE ECOSYSTEM:

These cards may be played whenever it is legal to play a Class or Species, as long as you have an appropriate card (Class for Super Munchkin, Species for Diverse Ecosystem) to attach it to. You cannot have more than one of the same Class or Species card in play at once. If you play Super Munchkin with one Class, you get all the advantages of being that Class (monsters with penalties against that Class suffer those penalties) and none of the disadvantages (monsters do not get bonuses because of your Class). If the Class has an ability that has a cost, however, you must still pay it – you aren't that Super! If you play Super Munchkin while you have two Classes, you have all the normal advantage and disadvantages of both Classes. (All of the above is also true for **Diverse Ecosystem**, just for Species.)

ALLY: You may have one Ally accompany your character. When you draw an Ally, either face-up or face-down, you may play it immediately or keep it in your hand to play later, at any time, even during combat. While in play, your Ally may grant

you combat bonuses or special abilities. You can choose to play a new Ally and discard the old one whenever you like as well, but you may not trade an Ally away to another player. Allies can be sacrificed to allow automatic escape for you from all monsters in a combat, by discarding the Ally instead of rolling to Run Away. If someone was helping you in combat, you can even decide whether or not your helper automatically escapes when you sacrifice an Ally. The choice is yours!









WHEN YOU MAY TAKE ACTIONS AT ANY TIME:

- Discard a Class.
- Play a **Go Up a Level** or Ally.
- Play a Curse.

AT ANY TIME AS LONG AS YOU ARE NOT IN COMBAT:

- Trade an Item with another player (the other player may not be in combat, either).
- Change which Items you have equipped.
- Play a card that you have just received (some cards may be played even during combat; see above).

ON YOUR OWN TURN:

- Play a new Class (at any time).
- Sell Items for levels (except when you are in combat).
- Play an Item (most Items cannot be played during combat, but some One-Shots can; see **One-Shots**, on this page).

TREASURES

Treasure cards include both permanent and One-Shots, as well as some special cards not considered Items. Any Treasure card may be played as soon as you get it, or at any time on your own turn **except** during combat (unless the rules below or the card itself says otherwise).

ITEMS: Most Treasures are Items. All Items have a Gold Piece 😑 value.

All Items you have in play are considered "carried." Items that are currently giving you a bonus or some other benefit are "equipped." You should indicate Items that are not equipped by turning the cards sideways. You may not alter the status of your Items during a combat or while Running Away, so make sure you are happy with what you have equipped before entering combat.

Anyone can carry any Item, but there are limits to what you can have equipped and actively use. Some Items have icons to identify their types.

A character may equip only:



0

6

... unless you have a card that lets you ignore these limits, such as an Ally or **Cheat!**, or unless a card says otherwise. If you are carrying two Headgear cards, for example, you can equip only one of them at a time.

You cannot discard Item cards "just because." You may sell Items for a level, trade Items with other players, or give an Item to another player


who wants it (see below). You may discard Items to activate some special abilities. And a Curse or a monster's Bad Stuff (p. 5) may force you to get rid of something!

TRADING: You may trade Items (but no other cards) with other players. You may only trade Items from the table – not from your hand. You may trade at any time except when you or your trading partner are in combat – in fact, the best time to trade is when it's not your turn. Any Item you receive in a trade must remain in play.

You may also give Items away without a trade, to bribe other players – "I'll give you **Kah-rah-tay Headgear** if you won't help **Squidward** fight **DoodleBob**." You may show your hand to others. Dunno why you'd want to, but whatever.

ONE-SHOTS: A Treasure card that says "Usable only once" is considered a One-Shot Item. Many of these are used during combat to strengthen the munchkins or the monsters. Some have other effects, however, so read the card carefully! Discard these cards as soon as the combat is over or their effect is resolved. One-Shots may be played directly from your hand. One-Shots that are Items may also be carried and played from the table, or sold for levels just like other Items.

OTHER TREASURES: Other Treasure cards (like Go Up a Level cards) are not Items. Most of these cards say when they can be played, and whether they stay in play or are discarded. **Go Up a Level** cards may be played on yourself or any other player at any time, even during combat. Discard them once they are played. Exception: You cannot play a **Go Up a Level** card to give a player the winning level, unless specifically noted otherwise!





SELLING ITEMS FOR LEVELS: At any point during your turn except during combat or Running Away, you may discard Items worth a total of at least 1,000 Gold Pieces and immediately go up one level. If you sell Items worth 1,100 Gold Pieces total, you don't get change. But if you can manage 2,000 worth, you can go up two levels at once, and so on. You may sell Items from your hand as well as those you are carrying. You may not sell Items to go to Level 10.

COMBAT

A monster enters combat against you if you find it when you Kick Open the Door or play it from your hand to Look for Trouble.

To resolve combat, simply compare the monster's combat strength to yours. Your combat strength is equal to your Level plus any bonuses or penalties you receive from Class abilities, Items, Allies, and Curses. You and the other players may play One-Shots or use Class abilities to help or harm you in combat. Your combat strength can be negative, if you get hit by a Curse or suffer some other penalty. A monster's combat strength is its Level, plus or minus any modifiers it has from its powers or cards played on it. Some Door cards may also be played into a combat, such as monster enhancers (see **Monsters** on this page).

If the monster's combat strength is equal to yours, or greater, you **lose the combat** and must Run Away (See **Running Away and Bad Stuff**, p. 5). If your combat strength is greater than the monster's, you **defeat it** and go up a level (two levels for some big monsters). You'll also get the number of Treasures shown on the monster card.

Sometimes a card will let you overcome a monster without defeating it. This is still "winning," but you don't get a level. Unless the ability says otherwise, you don't get the Treasures, either. If the last monster is removed from a combat, the fight ends immediately.

If you defeat a monster (or monsters!), discard them and any other cards played, and claim your rewards. Note: someone may play a hostile card on you, or use a special power, just as you think you have won. When you are about to defeat a monster, you must wait a reasonable time, defined as about 2.6 seconds, for anyone else to speak up. After that, you have really defeated the monster, and you really get the level(s) and Treasures.



INTERFERING WITH COMBAT

You can interfere with others' combats in several ways, including:

USE A ONE-SHOT ITEM: You could help another player by using a One-Shot to strengthen their side. Of course, you can "accidentally" strengthen the monster with it, instead . . .

PLAY A MONSTER ENHANCER: These cards (usually) make a monster stronger. . . and give it more Treasure. You can play these either during your own combats or during someone else's combat.

ADD A MONSTER FROM YOUR HAND: to join the combat, by using a Wandering Monster card.

CURSE THEM: If you have a Curse card.

0

MONSTERS

If drawn face-up, during the Kick Down The Door phase, monsters immediately attack the person who drew them.

If you get a monster card any other way, it goes into your hand and may be played during your own turn to Look For Trouble, or played with the **Wandering Monster** card to join another player's fight. (See Fighting Multiple Monsters, below.) Each monster card is a single monster, even if the name on the card is plural.

MONSTER ENHANCERS: Certain cards,

called monster enhancers, raise or lower the combat strength of individual monsters (Penalties to monsters are still considered enhancers.) They also affect the number of Treasures a monster is worth. Monste enhancers may be played by any player during any combat. All enhancers on a single monster add together. If there are multiple monsters in a combat, the person who plays each enhancer must choose which monster it applies to.



FIGHTING MULTIPLE MONSTERS: Some cards (notably Wandering Monster) allow other monsters to join a combat. You must defeat their combined combat strengths in one fight to defeat them. Any special abilities, such as forcing you to fight with your Level only, apply to the entire fight. If you have the right cards, you can eliminate one monster from the combat and fight the other(s) normally, but you cannot choose to fight one and Run Away from another. If you eliminate one monster, but then run from the other(s), you don't get any levels or Treasure!

ASKING FOR HELP: If you cannot defeat a monster on your own, you may ask any other player to help you. If the first player refuses, you may ask another player, and so on, until they all turn you down or someone helps. Only one player can help you; add that player's combat strength to yours. Anyone can play cards to affect your combat, however! You'll probably have to bribe someone to help. You may offer your helper any Item(s) you are currently carrying, or any number of the Treasure cards the monster is worth. If you offer your helper part of the monster's Treasure, you must agree which of you gets first pick. You may also offer to play any cards from your helper. The special abilities or weaknesses of the monster also apply to your helper, and vice versa. For instance, if a Fry Cook helps you fight Karen, both get a +1 to run away. The bonus or penalty is not applied twice if the helper is the same Class as the current player.

If someone successfully helps you defeat the monster, discard it, draw Treasures (see **Rewards**, p. 5), and follow any special instructions on the monster card. You level up for each monster defeated in combat. Your helper does not go up any levels. You draw the Treasure cards, even if it was your helper's special ability that defeated the monster, and distribute them according to the agreement you reached.

A few cards or abilities allow you to compel another player to help you in combat. These abilities *do not* work if you are fighting for the win – and if you force someone to help you and then the fight becomes one for the win, your helper gets to back out without penalty. However, if you *voluntarily* help someone, you don't get to back out just because they're about to win the game – so pay attention!

